Molteni & C

DWELL — CRS 2013

1-3



Dwell is a system of sliding doors and partitions. The system can be used in the ceiling, wall (side), and recessed (false ceiling).

DATASHEET

REGISTERED DESIGN

IX.2022

DWELL-CRS

FINISHES

Finishes

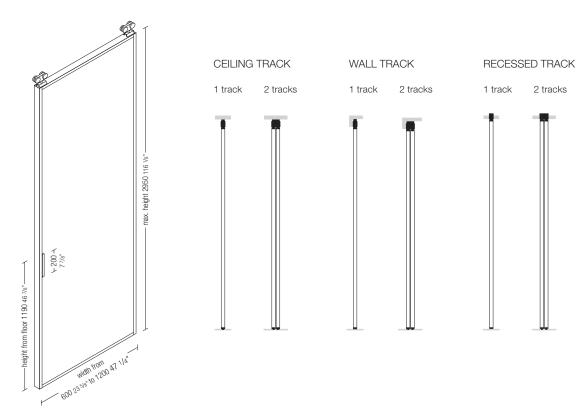
| | aluminium | | glass |
|-------------------------|-----------|-------|-------|
| components | | gidoo | |
| door or partition frame | | | |
| glass | | | |
| track | | | |
| track covering profiles | | | |

Molteni & C

DIMENSIONS

TRACKS

2—



DATASHEET


REGISTERED DESIGN

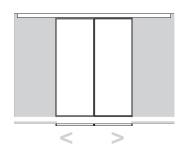
IX.2022

DWELL-CRS 2013

COMPOSITIONS

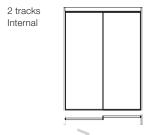


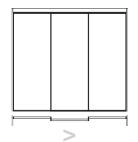


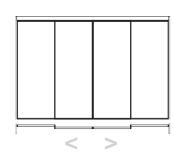


Molteni & C

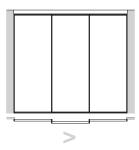
3-

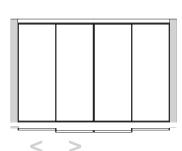







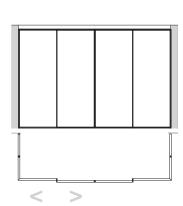
2 Tracks External





Corner Solutions





DATASHEET

REGISTERED DESIGN

IX.2022